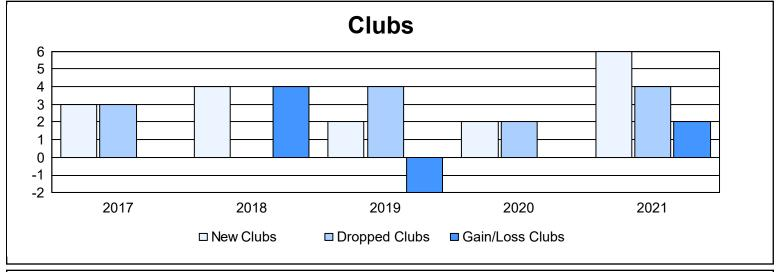
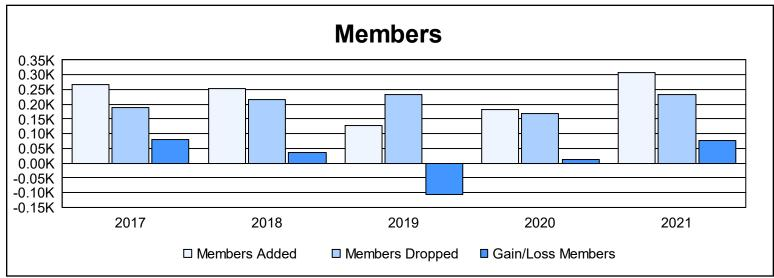
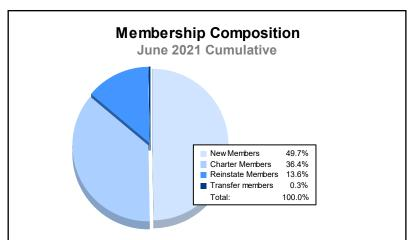
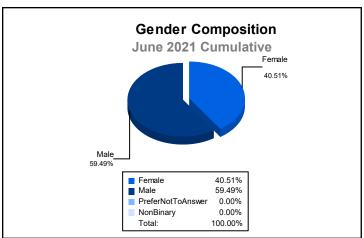
District B 6 As of June 2021 Cumulative

Year	New Clubs	Dropped Clubs	Gain/ Loss Clubs	New Members	Charter Members	Reinstate Members	Transfer Members	Total Member Added	Total Members Dropped	Gain/ Loss Members
2016-2017	3	3	0	165	76	26	1	268	188	80
2017-2018	4	0	4	150	87	8	8	253	217	36
2018-2019	2	4	-2	71	43	9	3	126	234	-108
2019-2020	2	2	0	123	37	11	10	181	170	11
2020-2021	6	4	2	153	112	42	1	308	232	76
Average	3	3	1	132	71	19	5	227	208	19









MBR0065 Page 2 of 2 5/10/2022 2:54:42AM